



SICK Sensor Intelligence.

SAFETY COMMAND DEVICES

SAFETY COMMAND DEVICES



Ordering information

Туре	Part no.
ES11-SC4D8	6051329

Other models and accessories -> www.sick.com/ES11

C E **FN**° Efil

Detailed technical data

Features

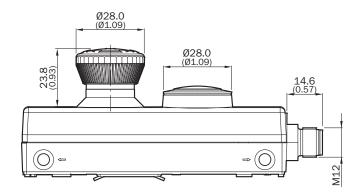
Number of positive action N/C contacts	2
Number of N/O contacts	1
Reset pushbutton (illuminable)	✓
Actuation directions	1
Dimensions (W x H x D)	40 mm x 123 mm x 52 mm
Items supplied	Including retaining clip and "RESET" cover
Safety-related parameters	
B _{10d} parameter	2.5 x 10 ⁵ switching cycles
Functions	
Safe series connection	With Flexi Loop (with diagnostics)
Interfaces	
Connection type	Plug connector, M12, 8-pin
Connection type Coupling nut material	
Coupling nut material	
Coupling nut material Electrical data	
Coupling nut material Electrical data Operating data	PBT
Coupling nut material Electrical data Operating data Protection class	PBT III (EN 50178)
Coupling nut material Electrical data Operating data Protection class Switching principle	PBT III (EN 50178) Slow action switching element
Coupling nut material Electrical data Operating data Protection class Switching principle Number of positive action N/C contacts	PBT III (EN 50178) Slow action switching element 2
Coupling nut material Electrical data Operating data Protection class Switching principle Number of positive action N/C contacts Number of N/O contacts	PBT III (EN 50178) Slow action switching element 2 1
Coupling nut material Coupling nut material Coperating data Protection class Switching principle Number of positive action N/C contacts Number of N/O contacts Switching current	PBT III (EN 50178) Slow action switching element 2 1 1 mA 100 mA

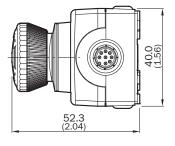
SAFETY COMMAND DEVICES

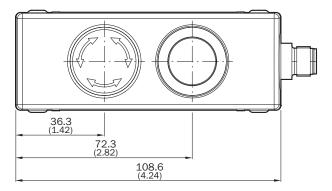
Electrical life	
Emergency stop pushbuttons	
Reset pushbutton	1 x 10 ⁵ switching cycles
Illumination	
Supply voltage V _s	30 V AC/DC
Power consumption	14 mA (24 V DC)
Mechanical data	
Dimensions	40 mm x 123 mm x 52 mm
Weight	+ 121 g
Housing material	PBT
Mechanical life	
Emergency stop pushbuttons	5 x 10 ⁴ switching cycles
Reset pushbutton	1 x 10 ⁵ switching cycles
Ambient data	
Enclosure rating	IP65 (EN 60529)
Ambient operating temperature	-25 °C +70 °C
Storage temperature	-25 °C +80 °C
Classifications	
eCl@ss 5.0	27371228
eCl@ss 5.1.4	27371228
eCl@ss 6.0	27371244
eCl@ss 6.2	27371244
eCl@ss 7.0	27371244
eCl@ss 8.0	27371244
eCl@ss 8.1	27371244
eCl@ss 9.0	27371244
eCl@ss 10.0	27371244
eCl@ss 11.0	27371244
eCl@ss 12.0	27371244
ETIM 5.0	EC002034
ETIM 6.0	EC002034
ETIM 7.0	EC002034
ETIM 8.0	EC002034
UNSPSC 16.0901	39121545

SAFETY COMMAND DEVICES

Dimensional drawing (Dimensions in mm (inch))





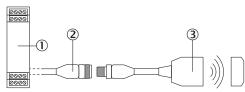


Pin assignment



3	N/C contest
4	N/C contact
7	N/C contact
8	
5	LED + (reset)
6	LED – (reset)
1	N/O contact (reset)
2	

Connection single sensor



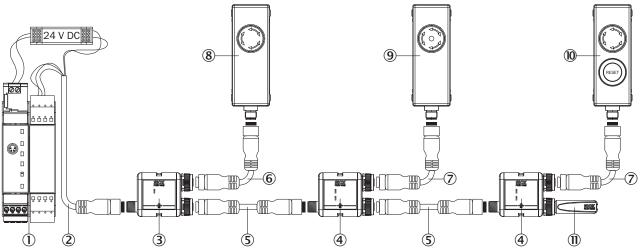
① Safe evaluation unit

② Connecting cable with M12 female connector, 8-pin and flying leads (e.g. YF2A18-xxxUA5LEAX)

③ ES11-Sxxx8 emergency stop pushbutton

Series connection

Series connection with Flexi Loop (with diagnostics)



① Flexi Soft safety controller

② Connecting cable with M12 female connector, 5-pin and flying leads (e.g., YF2A15-xxxVB5XLEAX)

③ FLN-EMSS0000105 Flexi Loop node

- ④ FLN-EMSS1100108 Flexi Loop node
- (a) Connection cable with 5-pin, M12 male connector and 5-pin, M12 female connector (e.g., YF2A15-xxxUB5M2A15)
- (i) Connection cable with 4-pin, M12 male connector and 4-pin, M12 female connector (e.g., YF2A14-xxxVB3M2A14)
- ⑦ Connection cable with 8-pin, M12 male connector and 8-pin, M12 female connector (e.g., YF2A18-xxxUA5M2A18)

(a) ES11-SA1A4 emergency stop pushbutton

(9) ES11-SA2B8 emergency stop pushbutton

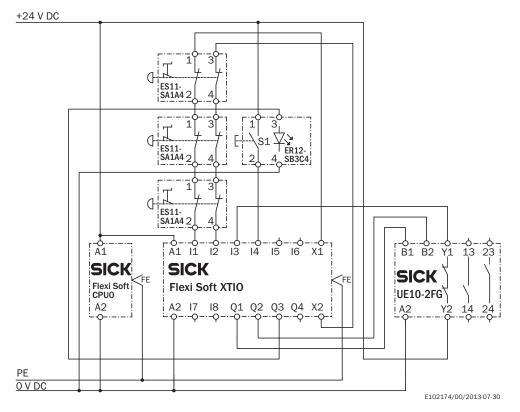
ES11-SC4D8 emergency stop pushbutton

1 FLT-TERM00001 Flexi Loop terminating element

SAFETY COMMAND DEVICES

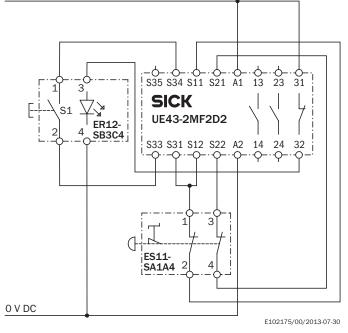
Connection diagram

ER12 reset pushbutton and series connection of three ES11 emergency stop pushbutton to a Flexi Soft safety controller



ER12 reset pushbutton and ES11 emergency stop pushbutton to UE43 safety relay

+24 V DC



Recommended accessories

Other models and accessories -> www.sick.com/ES11

	Brief description	Туре	Part no.
Plug connecto	ors and cables		
N	Head A: female connector, M12, 8-pin, straight, A-coded Head B: Flying leads Cable: Sensor/actuator cable, PUR, halogen-free, unshielded, 5 m	YF2A18-050UA5XLEAX	2095653
	Head A: female connector, M12, 8-pin, straight, A-coded Head B: Flying leads Cable: Sensor/actuator cable, PUR, halogen-free, unshielded, 10 m	YF2A18-100UA5XLEAX	2095654
	Head A: female connector, M12, 8-pin, straight, A-coded Head B: Flying leads Cable: Sensor/actuator cable, PUR, halogen-free, unshielded, 15 m	YF2A18-150UA5XLEAX	2095679

SICK AT A GLANCE

SICK is one of the leading manufacturers of intelligent sensors and sensor solutions for industrial applications. A unique range of products and services creates the perfect basis for controlling processes securely and efficiently, protecting individuals from accidents and preventing damage to the environment.

We have extensive experience in a wide range of industries and understand their processes and requirements. With intelligent sensors, we can deliver exactly what our customers need. In application centers in Europe, Asia and North America, system solutions are tested and optimized in accordance with customer specifications. All this makes us a reliable supplier and development partner.

Comprehensive services complete our offering: SICK LifeTime Services provide support throughout the machine life cycle and ensure safety and productivity.

For us, that is "Sensor Intelligence."

WORLDWIDE PRESENCE:

Contacts and other locations -www.sick.com



Online data sheet

