



**NON-CONTACT SAFETY SWITCHES** 



# TR4-SEM02C | TR4 Direct

NON-CONTACT SAFETY SWITCHES



Ordering information

Туре	Part no.
TR4-SEM02C	6034578

Other models and accessories -> www.sick.com/TR4\_Direct

### Detailed technical data

Botanoa toonmoar data		
Features		
System part	Sensor with actuator	
Sensor principle	RFID	
Number of safe outputs	2	
Safe switch on distance $S_{ao}$	15 mm	
Safe switch off distance S <sub>ar</sub>	35 mm	
Active sensor surfaces	2	
Actuation directions	5	
Boundary area indication	1	
Coding	Universally coded	
Safety-related parameters		
Safety integrity level	SIL 3 (IEC 61508)	
Category	Category 4 (EN ISO 13849)	
Performance level	PL e (EN ISO 13849)	
$\ensuremath{PFH}\xspace_D$ (mean probability of a dangerous failure per hour)	1.119 x 10 <sup>-9</sup>	
T <sub>M</sub> (mission time)	20 years (EN ISO 13849)	
Туре	Type 4 (EN ISO 14119)	
Actuator coding level	Low coding level (EN ISO 14119)	
Classification in compliance with IEC/ EN 60947-5-3	PDF-M	
Safe state in the event of a fault	At least one safety-related semiconductor output (OSSD) is in the OFF state.	
Functions		
Safe series connection	With Flexi Loop (with diagnostics)	
Interfaces		
Connection type	Cable with plug M12, 5-pin	
Length of cable	0.2 m	
Long connecting cable	≤ 200 m	
Cable diameter	6.5 mm	
Conductor cross section	0.25 mm <sup>2</sup>	
Bend radius (with fixed installation)	> 7 x cable diameter	

# TR4-SEM02C | TR4 Direct

NON-CONTACT SAFETY SWITCHES

Bend radius (with moving cable)	> 14 x cable diameter
Cable material	PVC
Conductor material	Copper
Display elements	LEDs
Status display	✓
Electrical data	
Protection class	III (EN 50178)
Classification according to cULus	Class 2
Supply voltage V <sub>s</sub>	24 V DC (20.4 V DC 26.4 V DC)
Power consumption	50 mA
Type of output	Self-monitoring semiconductor outputs (OSSDs)
Output current	≤ 200 mA
Response time	60 ms <sup>1)</sup>
Release time	360 ms <sup>2)</sup>
Risk time	60 s <sup>3)</sup>
Switch-on time	2.5 s <sup>4)</sup>
Electrical life	10 x 10 <sup>6</sup> switching cycles

1) In a safe series connection, each downstream safety switch increases the system response time. More response times can be found in the operating instructions.

 $^{2)} \, {\rm Response time on approach to the enable zone.}$ 

<sup>3)</sup> Detection time for external faults (e.g., short-circuit or cross-circuit of output signal switching devices). Follow the detailed information in the operating instructions.

 $^{\rm (4)}$  After application of the supply voltage to the safety switch.

### Mechanical data

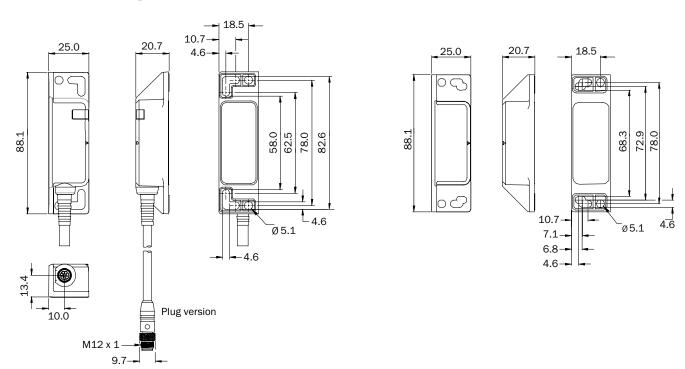
Design	Rectangular
Dimensions (W x H x D)	25 mm x 88 mm x 20 mm
Weight	+ 112 g
Housing material	Valox® DR48
Ambient data	
Enclosure rating	IP69K (IEC 60529)
Ambient operating temperature	-10 °C +55 °C
Vibration resistance	10 Hz 55 Hz, 3.5 mm (IEC 60068-2-6)
Shock resistance	30 g, 11 ms (EN 60068-2-27)
Classifications	
ECLASS 5.0	27272403
ECLASS 5.1.4	27272403
ECLASS 6.0	27272403
ECLASS 6.2	27272403
ECLASS 7.0	27272403
ECLASS 8.0	27272403
ECLASS 8.1	27272403
ECLASS 9.0	27272403
ECLASS 10.0	27272403

# TR4-SEM02C | TR4 Direct

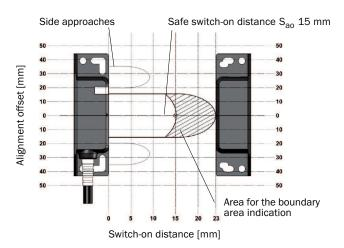
NON-CONTACT SAFETY SWITCHES

ECLASS 11.0	27272403
ECLASS 12.0	27274601
ETIM 5.0	EC001829
ETIM 6.0	EC001829
ETIM 7.0	EC001829
ETIM 8.0	EC001829
UNSPSC 16.0901	39122205

### Dimensional drawing (Dimensions in mm (inch))



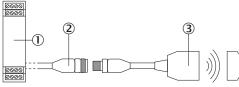
### **Response range**



If the actuator moves laterally in relation to the surface of the sensor, a minimum distance of 9 mm must be maintained. This distance will prevent premature triggering due to the side approach areas. Pin assignment

1	Voltage supply 24 V DC
2	OSSD 1
3	Voltage supply 0 V DC
4	OSSD 2
5	Aux output (not safe)

### Connection single sensor

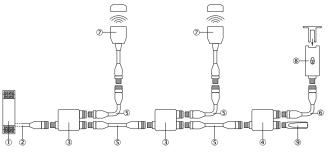


① Safe evaluation unit

- ② Connecting cable with M12 female connector, 5-pin and flying leads (e.g., YF2A15-xxxVB5XLEAX)
- ③ TR4 Direct RFID safety switch (e.g., TR4-Sxx02C)

### Series connection

Series connection with Flexi Loop (with diagnostics)



- ① Flexi Soft safety controller
- ② Connecting cable with M12 female connector, 5-pin and flying leads (e.g., YF2A15-xxxVB5XLEAX)
- ③ FLN-OSSD1000105 Flexi Loop node
- ④ FLN-EMSS1100108 Flexi Loop node
- (a) Connection cable with 5-pin, M12 male connector and 5-pin, M12 female connector (e.g., YF2A15-xxxUB5M2A15)
- ( Connection cable with 8-pin, M12 male connector and 8-pin, M12 female connector (e.g., YF2A18-xxxUA5M2A18)
- ⑦ TR4 Direct RFID safety switch (e.g., TR4-Sxx02C)
- ⑧ Safety locking device (e.g., i10-x0454 or i110-x0454)
- In State State

NON-CONTACT SAFETY SWITCHES

### **Recommended accessories**

Other models and accessories -> www.sick.com/TR4\_Direct

Plug

g connecto	rs and cables		
	<ul> <li>Connection type head A: Female connector, M12, 5-pin, straight, A-coded</li> <li>Connection type head B: Flying leads</li> <li>Signal type: Sensor/actuator cable</li> <li>Cable: 2 m, 5-wire, PVC</li> <li>Description: Sensor/actuator cable, unshielded</li> <li>Application: Zones with chemicals</li> </ul>	YF2A15-020VB5XLEAX	2096239
	<ul> <li>Connection type head A: Female connector, M12, 5-pin, straight, A-coded</li> <li>Connection type head B: Flying leads</li> <li>Signal type: Sensor/actuator cable</li> <li>Cable: 5 m, 5-wire, PVC</li> <li>Description: Sensor/actuator cable, unshielded</li> <li>Application: Zones with chemicals</li> </ul>	YF2A15-050VB5XLEAX	2096240
	<ul> <li>Connection type head A: Female connector, M12, 5-pin, straight, A-coded</li> <li>Connection type head B: Flying leads</li> <li>Signal type: Sensor/actuator cable</li> <li>Cable: 10 m, 5-wire, PVC</li> <li>Description: Sensor/actuator cable, unshielded</li> <li>Application: Zones with chemicals</li> </ul>	YF2A15-100VB5XLEAX	2096241

Туре

Part no.

# SICK AT A GLANCE

SICK is one of the leading manufacturers of intelligent sensors and sensor solutions for industrial applications. A unique range of products and services creates the perfect basis for controlling processes securely and efficiently, protecting individuals from accidents and preventing damage to the environment.

We have extensive experience in a wide range of industries and understand their processes and requirements. With intelligent sensors, we can deliver exactly what our customers need. In application centers in Europe, Asia and North America, system solutions are tested and optimized in accordance with customer specifications. All this makes us a reliable supplier and development partner.

Comprehensive services complete our offering: SICK LifeTime Services provide support throughout the machine life cycle and ensure safety and productivity.

For us, that is "Sensor Intelligence."

# WORLDWIDE PRESENCE:

Contacts and other locations -www.sick.com



Online data sheet

